

Protecting and improving the nation's health

Tobacco commissioning support pack 2019-20: key data

Planning for comprehensive local tobacco control interventions

Wirral (using latest available data)

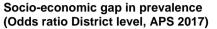
PHE publications gateway number: 2018467

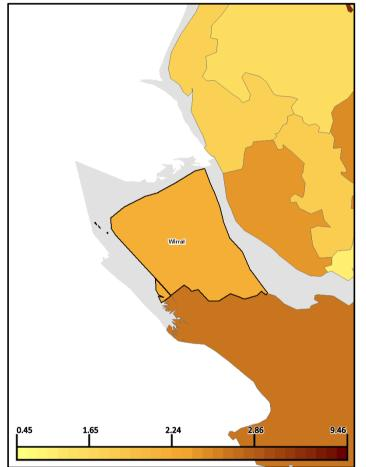
Introduction

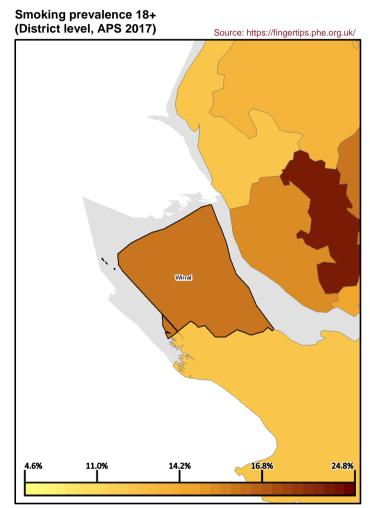
Smoking continues to kill 78,000 people in England every year and is the number one cause of preventable death in the country, resulting in more deaths than the next six causes combined. Tobacco use is also a powerful driver of health inequalities and is perhaps the most significant public health challenge we face today. To fully understand how your local tobacco control network is responding to these problems, locally and nationally held data can be used. Data relating to local areas' targeted tobacco control interventions are not collected nationally, though should be available at a local level. The new Tobacco Control Plan for England (2017)¹ and the Tobacco Control Delivery Plan² challenges localities to identify and target their populations in most need of quit support.

This pack aims to signpost to available tools and datasets to support your work in making the case for local tobacco control interventions. Feedback and debate on the range of tools and datasets available nationally is encouraged, as well as an opportunity to champion the use of local data sources and analysis. The tools referenced within this pack are routinely updated with the latest datasets. Readers are reminded that this resource is comprised of extracts from the tools referenced at time of publication (October 2018) and are encouraged to access the tools directly for the most up-to-date data.

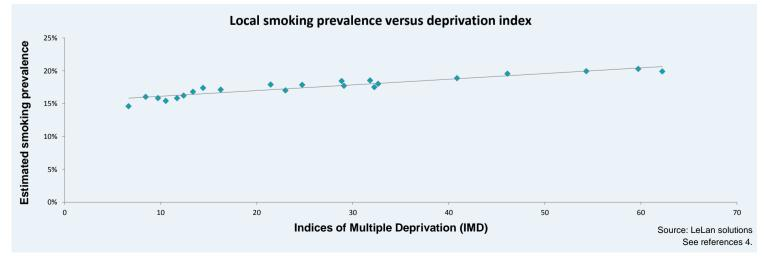
Reducing health inequalities





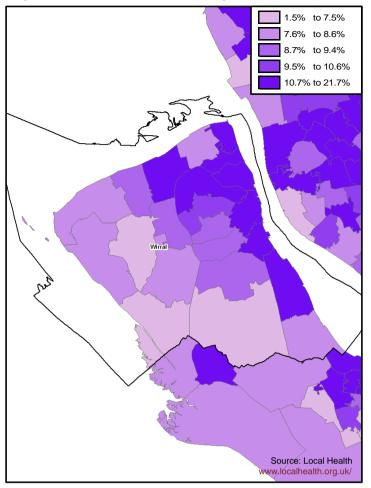


Smoking rates are much higher within certain groups and deprived communities. Smoking is around twice as common among people with mental disorders, and more so in those with more severe mental illnesses (estimates vary between 37% and 56%³). Lesbian, gay and bisexual communities are also significantly more likely to smoke, as are the long-term unemployed, and some minority ethnic groups, which also have gender disparities. Helping disadvantaged smokers quit is the best way to reduce health inequalities. Commissioners are encouraged to identify their communities most in need and target evidenced based interventions accordingly.



Youth smoking prevalence

Regular smoker, modelled prevalence age 15 (Ward level)



There are several risk factors associated with increased likelihood of smoking initiation among young people. The following are associated with higher odds of youth smoking: exposure to parent, carer, sibling and peer smoking, lower socio-economic status, higher levels of truancy and substance misuse⁵. Smoking prevention is therefore not achieved by youth targeted interventions alone.

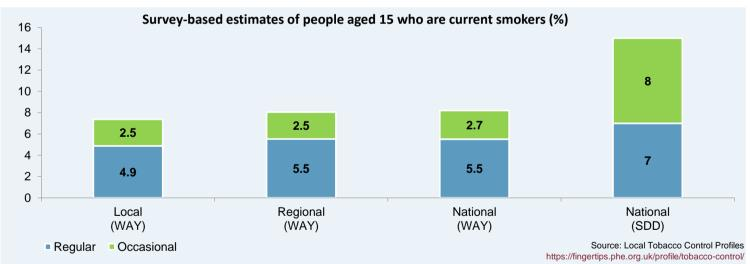
NICE guidance for smoking prevention suggests that school based interventions, mass media interventions and enforcement to restrict illegal access to tobacco among young people are effective^{6,7}. The impact of these interventions are considered more effective when delivered as a package of multi-component interventions in family and community settings, particularly where there is an increased emphasis on reducing adult smoking through cessation⁸.

'Securing a Tobacco Free Generation' resources

These resources have been created with content from Public Health England's national conference 'Working together to secure a tobacco-free generation'. The conference, delivered in association with the UK Centre for Tobacco and Alcohol Studies (UKCTAS) and Action on Smoking and Health (ASH) attracted delegates from across England working at national, regional and local levels to focus on effective strategies for tobacco control.

The resources include video presentations, instructions for facilitated discussion and tools for planning tobacco control interventions and can be used to i) facilitate delivery of local seminars, and ii) to inform planning of tobacco control interventions.

 $\label{eq:http://www.prezi.com/ovi0oixi92oy/working-together-to-secure-a-tobacco-free-generation$



Current data sources for youth smoking prevalence are:

The Children and Young People's Health Benchmarking Tool: https://fingertips.phe.org.uk/profile/child-health-profiles

The Smoking, Drinking and Drug Use Amongst Young People in England survey 2016: https://digital.nhs.uk/data-and-information/publications/statistical/smoking-drinking-and-drug-use-among-young-people-in-england/2016

The What About Youth survey:

https://digital.nhs.uk/data-and-information/areas-of-interest/public-health/what-about-youth-study

Family poverty

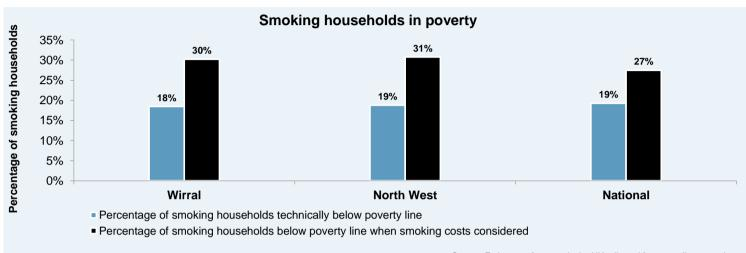
Approximately half of all smokers in England work in routine and manual occupations. Workers in manual and routine jobs are twice as likely to smoke as those in managerial and professional roles and unemployed people are twice as likely to smoke as those in employment. III-health caused by smoking is therefore much more common amongst the poorest and most disadvantaged in society.

When expenditure on tobacco is taken into account, around 500,000 extra households, comprising over 850,000 adults and almost 400,000 children, are classified as in poverty in the UK compared to the official Households Below Average Income figures. This shows that tobacco imposes a real and substantial cost on many low-income households.

It is important, however, to avoid concluding from these results that a suitable policy response would be to reduce tobacco taxation to make tobacco products more affordable. Previous research shows that increases in tobacco taxation are potentially a progressive measure in economic and health terms because poorer smokers are more likely to quit, and young people less likely to take up smoking, when tobacco prices increase because poorer households and young people are more sensitive to price increases⁹. Indeed, raising tax is the only tobacco control intervention which has been proven to have a greater effect on more disadvantaged smokers at population level and so contribute to reducing health inequalities¹⁰.

See also

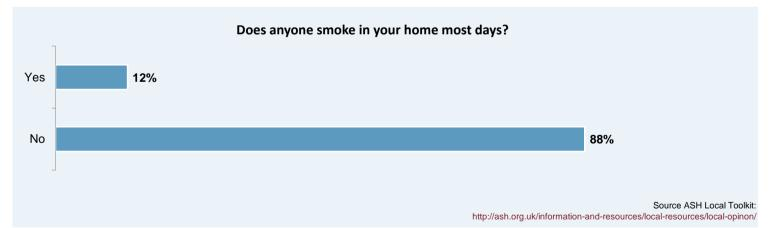
Estimates of poverty in the UK adjusted for expenditure on tobacco: http://ash.org.uk/category/information-and-resources/health-inequalities/health-inequalities-resources/



Source: Estimates of poverty in the UK adjusted for expenditure on tobacco www.ash.org.uk/information-and-resources/health-inequalities/health-inequalitiesresources/estimates-of-poverty-in-the-uk-adjusted-for-expenditure-on-tobacco

Smoking in the home

In this survey, over 8 in 10 adults in the North West region said that they do not allow smoking anywhere in their home or only in places that are not enclosed (such as in the garden or on a balcony). Only a minority (12%) stated that they would allow smoking anywhere in their house, or only in some rooms.



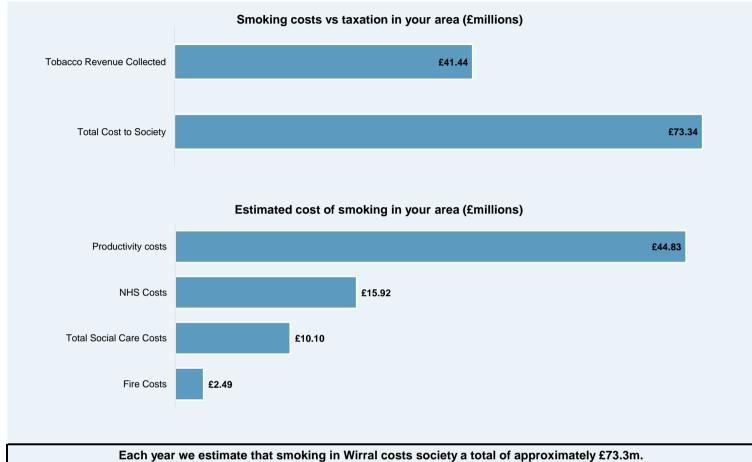
Societal cost of tobacco control

Working together, ASH, the Faculty of Public Health, the Local Government Group, FRESH North East, Healthier Futures and Public Health Action have produced the Local Tobacco Control Toolkit. This provides local public health professionals with a set of materials to use with Councillors and other stakeholders to help ensure that tackling tobacco use is high on the local public health agenda. The online tool allows for analysis down to the local district and ward level.

Together these resources will allow you to:

- demonstrate the scale of the harm locally caused by tobacco use and the contribution this makes to health inequalities,
- demonstrate the cost to local communities, local economies and service providers,
- demonstrate the evidence of effectiveness of local action on tobacco and health.

The materials are designed for you to easily integrate local data from the Local Tobacco Control Profiles and the NICE Return on Investment tool.



Despite a contribution to the Exchequer, tobacco still costs the local economy in Wirral more than the duty raised. This results in a shortfall of about £31.9m each year.

Source: ASH Ready Reckoner 2018 Edition. Version 6.8 (25 May 2018) http://ash.org.uk/category/information-and-resources/local-resources/

Cost of smoking to social care

The total additional spending on social care as a result of smoking for adults aged 50 and over during 2016/17 in Wirral was approximately:

£10,099,960

Total local authority spending on social care for adults aged 50 and over in 2016/17: £5,522,280 Total spending by self-funded individuals aged 50 and over on social care in 2016/17: **£4,577,680**

Research shows that smoking not only contributes to the social care bill but also has a significant impact on the wellbeing of smokers who need care on average nine years earlier than non-smokers.

The information in this extract synthesises data based on an analysis by Howard Reed of Landman Economics, for Action on Smoking and Health, entitled "The Cost of Smoking to the Social Care System in England" June 2014. The full report was updated in January 2017 and can be downloaded at: www.ash.org.uk/SocialCareCosts

Local stop smoking services

Stop smoking services are a key component of highly cost-effective tobacco control strategies at local and national level. Targeted, high-quality stop smoking services are essential to the reduction of health inequalities for local populations. All health and social care services can play a key role in identifying smokers and referring people to stop smoking services. For those people who are not ready, willing, or able to stop in one step, harm reduction interventions can support them in moving closer to becoming smokefree. Specialist interventions provided by trained practitioners are the most effective way of quitting smoking successfully. The quality of services has remained consistently high (51%), with services supporting 274,021 people during 2017/18, 138,426 of whom were successful at 4 weeks.

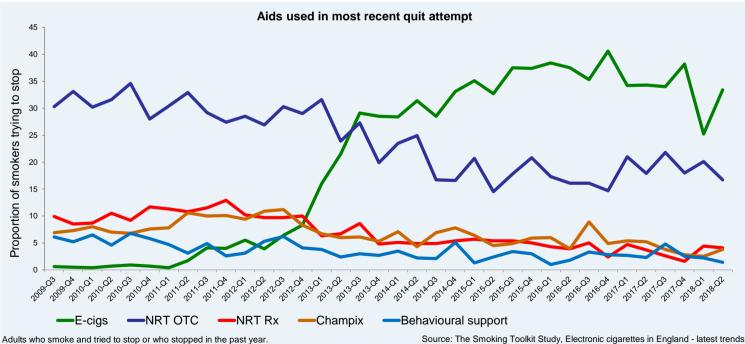
Stop Smoking Service Data

This data enables local authorities to benchmark their performance and identify which treatment settings and intervention types are consistently getting the best results.

| | Local | | | | National | Comparison of 17/18 local and | |
|--|-------|--------|-------|--------|----------|-------------------------------|---|
| | 2016 | 6/2017 | 2017 | 7/2018 | | 2017/2018 | National data |
| 18+ smoking population (Adult current smokers, APS 2017) | | 15.7% | | 15.9% | | 15% | - |
| Number setting a quit date per 100,000 smokers aged 16 and over | 5,494 | | 7,330 | | | 4,119 | |
| Number of successfully quit (self-report) per 100,000 of smoking population aged 16 and | 2,914 | | 3,594 | | | 2,081 | |
| Number setting a quit date | 2,253 | | 3,063 | | | 274,021 | |
| Number not known/lost to follow up | 338 | 15% | 318 | 10% | • | 23% | — |
| Number of successful quitters (self-report) | 1,195 | 53% | 1,502 | 49% | • | 51% | |
| Number who had successful quit (self-report), confirmed by CO validation | 717 | 32% | 990 | 32% | | 36% | _ |
| Number of pregnant women setting a quit date | 136 | | 151 | | | 13,712 | |
| Number not known/lost to follow up | 22 | 16% | 18 | 12% | • | 26% | |
| Number of successful quitters (self-report) | 47 | 35% | 50 | 33% | ▼ | 45% | |
| Number who had successful quit (self-report), confirmed by CO validation | 32 | 24% | 30 | 20% | ▼ | 27% | |
| * Data suppressed in source : Data unavailable in source | | | | | | https://digital.nhs.uk/ | ons/statistical/statistics-on-nhs-stop- |

E-cigarettes and quit smoking support

E-cigarettes have become the most popular stop smoking aid in England. There is growing evidence that they can be effective in helping smokers to quit, particularly when combined with behavioural support from local stop smoking services. Currently, there are no medicinally licensed e-cigarettes available on the market and they cannot be prescribed for smoking cessation. However stop smoking services are encouraged to be open to smokers who want to use an e-cigarette in their quit attempt, and to provide the expert support that will give them the best chance of stopping smoking successfully.



Adults who smoke and tried to stop or who stopped in the past year Any use of quit aids during quit attempt, groups are not exclusive.

http://www.smokinginengland.info/latest-statistics/

Smokers within the healthcare system

Savings to the NHS can be accelerated by treating tobacco dependence as an essential part of care plans for patients. This can be achieved by a whole hospital approach as per NICE PH48 guidance by: 1) screening and recording smoking status during every patient episode; 2) providing immediate access to nicotine replacement therapy (NRT) and or pharmacotherapies; 3) enabling smokers to access specialist in-situ support to quit; 4) automatic e-referral for intensive behavioural support and other specialist treatment; 5) training of healthcare staff to deliver interventions; and 6) making secondary care settings smokefree.

The new Tobacco Control Plan for England focuses on the need for local health and care systems to support NHS users to become smokefree; underpinned by the NHS Mandate on Prevention and the National CQUIN for Acute and Mental Health providers¹¹. A new report from the Royal College of Physcians argues that responsibility for treating smokers lies with the clinician who sees them, and that our NHS should be delivering default, opt-out, systematic interventions for all smokers at the point of service contact¹².

Smoking in Pregnancy

Addressing smoking in pregnancy should be a focus for all localities as this impacts on a range of issues related to health, inequalities and child development. NICE has produced guidance on how best to support women to stop smoking in pregnancy¹³. Smoking during pregnancy causes up to 2,200 premature births, 5,000 miscarriages and 300 perinatal deaths every year in the UK.

| | Lo | cal | National | |
|--|-----|-------|--------------|--|
| Smoking at time of delivery ^(2016/17) Denominator: Maternities | 348 | 12.0% | 65,023 10.7% | Source: https://fingertips.phe.org.uk/ |
| Low weight live births ⁽²⁰¹⁶⁾ Denominator: Live births | 74 | 2.4% | 16,788 2.8% | Source: https://fingertips.phe.org.uk/ |
| Stillbirths ⁽²⁰¹⁷⁾ Denominator: Live births | 9 | 0.3% | 2,679 0.4% | Source: ONS - Birth Summary Tables - England and Wales |
| Neonatal deaths (North West, 2017) Mortality rates, see source | 287 | 3.4 | 1,857 2.9 | Source: ONS Death registrations summary tables England and Wales * Value missing in source |

Cessation in Acute Secondary Care Settings

Initiating treatment for tobacco dependence in hospital is critical but success will depend on continuing care after discharge. Patients who smoke should leave hospital with a clear treatment plan to address their tobacco dependence.

| | Local | National | Source: https://digital.nhs.uk/data-and- |
|--|-----------|------------|--|
| Interventions in Secondary Care ^(2017/18) Denominator: All interventions | 484 15.8% | 7,898 2.9% | information/publications/statistical/statistic s-on-nhs-stop-smoking-services-in- england/april-2017-to-march-2018 |
| Smoking attributable hospital admissions (2016/17 rate per 100,000) | 1873 | 1685 | Source: https://fingertips.phe.org.uk/ |
| Cost per capita of smoking attributable hospital admissions ^(2016/17) | 32.4 | 28.4 | Source: https://fingertips.phe.org.uk/ |
| Emergency hospital admissions for COPD (2016/17 rate per 100,000) | 560 | 417 | Source: https://fingertips.phe.org.uk/ |

Cessation in Mental Health Settings

People with mental health problems smoke significantly more and are more dependent on nicotine than the population as a whole, with levels about three times those observed in the general population. It is recognised that admission to a secure mental health unit can be an opportunity to intervene to reduce smoking and that interventions are welcomed and effective. Supporting individuals to stop smoking while receiving NHS care represents a significant opportunity to close the gap in morbidity and mortality, between those people experiencing mental health conditions, and the general population.

| | Local | National | |
|--|-------|-----------|--|
| Interventions in MH Acute (2017/18) Denominator: All interventions | | 252 0.09% | Source: https://digital.nhs.uk/data-and- information/publications/statistical/statistic |
| Interventions in MH Community ^(2017/18) Denominator: All interventions | | 256 0.09% | s-on-nhs-stop-smoking-services-in- england/april-2017-to-march-2018 |
| Smoking prevalence in adults with serious mental illness ^(2014/15) | 41.3% | 40.5% | Source: https://fingertips.phe.org.uk/ |

Tools & Resources

PHE has published NICE PH48 self-assessment tools for both Mental Health and Acute Trusts. This and other useful resources can be found at:

https://www.gov.uk/government/publications/smoking-cessation-in-secondary-care-acute-and-maternity-settings

https://www.gov.uk/government/publications/smoking-cessation-in-secondary-care-mental-health-settings

Royal College of Physicians. Hiding in plain sight: treating tobacco dependency in the NHS. London: RCP, 2018.

National Centre for Smoking Cessation and Training; including the clinical case for proving stop smoking support to hospitalised patients

London Clinical Senate programme: Helping Smokers Quit: Adding value to every clinical contact by treating tobacco dependence Tobacco data: commissioning support pack - Wirral

Local knowledge and intelligence service (LKIS)

The Local Knowledge and Intelligence Service (LKIS) is one of the six functional areas within the Knowledge and Intelligence Division, and part of the Chief Knowledge Officer Directorate in PHE. They support the development and use of nationwide health intelligence tools and resources. There is a single point of access to all PHE data and analysis tools:

www.gov.uk/guidance/phe-data-and-analysis-tools

This includes Public Health Profiles on over 20 topics such as the Public Health Outcomes Framework, Children and Young People, Mental Health, Cardiovascular Disease, and other tools such as Local Health and Spend and Outcomes Tool (SPOT).

If you have a specific request for support please contact your local team: LKISNorthWest@phe.gov.uk



Local tobacco control profiles

The Local Tobacco Control Profiles for England provides a snapshot of the extent of tobacco use, tobacco related harm, and measures being taken to reduce this harm at a local level. These profiles have been designed to help local government and health services to assess the effect of tobacco use on their local populations. They will inform commissioning and planning decisions to tackle tobacco use and improve the health of local communities. The online tool allows you to compare your local authority against other local authorities in the region and against the England average. The tobacco control profiles are part of a series of products produced by Public Health England providing local data alongside national comparisons to support local health improvement.

| Tobacco Control Profiles | Period | Local value | Eng. Value | Eng. Worst | England range | Eng. Best |
|--|-----------------------------------|---------------------|---------------|---------------|--|--------------|
| Smoking prevalence in adults - current smokers (APS) | 2017 | 15.9% | 14.9% | 23.1% | 0 | 8.1% |
| Smoking prevalence in adults in routine and manual | 2017 | 24.3% | 25.7% | 38.9% | 0 | 13.9% |
| Successful quitters at 4 weeks | 2016/17 | 2,914 | 2,248 | 36 | 0 | 5,529 |
| Successful quitters (CO validated) at 4 weeks | 2016/17 | 1,748 | 1,627 | 23 | 0 | 4,246 |
| Completeness of NS-SEC recording by Stop Smoking Services | 2016/17 | 98.1% | 91.2% | 12.2% | 0 | 100% |
| Smoking status at time of delivery | 2016/17 | 12.0% | 10.7% | 28.1% | | 2.3% |
| Low birth weight of term babies | 2016 | 2.4% | 2.8% | 5.2% | • | 1.3% |
| Lung cancer registrations | 2014 - 16 | 92.5 | 78.6 | 155.4 | • | 37.3 |
| Oral cancer registrations | 2014 - 16 | 18.6 | 14.7 | 24.8 | • | 10.8 |
| Deaths from lung cancer | 2014 - 16 | 66.1 | 57.7 | 109.8 | • | 32.6 |
| Deaths from chronic obstructive pulmonary disease | 2014 - 16 | 64.9 | 52.2 | 102.3 | • | 29.4 |
| Smoking attributable mortality | 2014 - 16 | 318.2 | 272.0 | 499.3 | • | 162.5 |
| Smoking attributable deaths from heart disease | 2014 - 16 | 26.2 | 26.5 | 59.3 | • | 15.6 |
| Smoking attributable deaths from stroke | 2014 - 16 | 10.8 | 8.8 | 18.8 | O | 3.7 |
| Smoking attributable hospital admissions | 2016/17 | 1,873 | 1,685 | 3,116 | • | 969 |
| Cost per capita of smoking attributable hospital admissions | 2016/17 | 32.4 | 28.4 | 45.5 | Ō | 15.4 |
| Cost per quitter | 2016/17 | £521 | £493 | £20,172 | ¢ | £67 |
| Indicative tobacco sales figures (£ millions) | 2013 | £92 | £15,446 | | | |
| Compared with benchmark Better Similar Worse Low O High | Benchma | | | | Source: Local Tobacco Control Profiles (Sept | ember 18) |
| * Value missing in source | Worst 25 th Percentile | 75 th Pe | rcentile | Best | https://fingertips.phe.org.uk/profile/tobac | |

Investment & value for money

The NICE tobacco return on investment tool has been developed to help decision making in tobacco control at local and sub-national levels. The tool evaluates a portfolio of tobacco control interventions and models the economic returns that can be expected across different payback timescales. Different interventions, including pharmacotherapies and support and advice, can be mixed and matched to see which intervention portfolio or package provides the best 'value for money', compared with 'no-services' or any other specified package. It also demonstrates the significant added value and return from GPs providing brief interventions and investing in sub-national activity.

The following is an example analysis for Wirral. It assumes that Wirral commissions NICE-approved services and that the provision matches the expected NICE-recognised levels of effectiveness. The following example models the potential returns of additional investment in sub-national programmes.

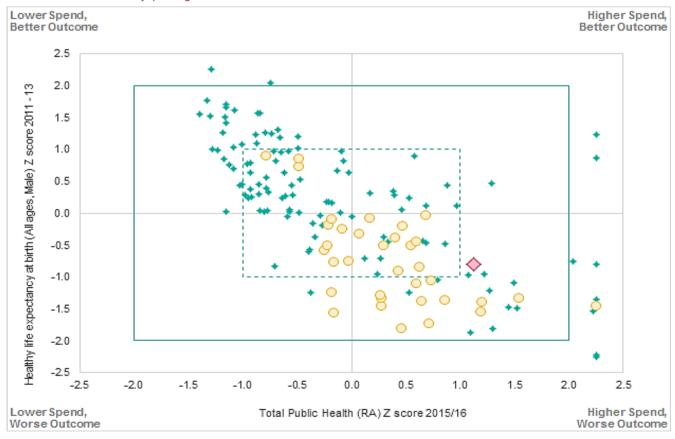
| Example Scenario: investment in a sub-national control programme | | | | |
|---|--|--|--|--|
| Example investment cost for local stop smoking service (LSSS) interventions: £758,642 | | | | |
| Number of quitters per 1,000 smokers expected as a result of LSSS interventions: 36 | | | | |
| Additional investment required for sub-national programme at £0.41 per capita: £0.77 | | | | |
| Number of additional quitters per 1,000 smokers expected as a result of sub-national programme: 28 | | | | |
| Total number of additional quitters expected locally as a result of LSSS interventions + sub-national programme: 65 | | | | |
| 5 year returns expected as a result of LSSS interventions + sub-national programme for every £1 invested: £2.21 | | | | |

The tool also allows commissioners to define a specific sub-population and target interventions accordingly; whether that be a priority population such as smokers in the healthcare system, a particular geography or a specific demographic.

The above scenario is provided as an example only; localities are invited to use the tool to comprehensively replicate their currently commissioned package of interventions against the NICE baseline. The above example gives an indication of returns over a five year period; increased returns are demonstrated by running the analysis for ten years and lifetime scenarios. The tool can be downloaded via the NICE website or at: https://www.nice.org.uk/About/What-we-do/Into-practice/Return-on-investment-tools/Tobacco-Return-on-Investment-tool

Spend and outcome tool - SPOT

The Spend and Outcome Tool (SPOT) gives an overview of spend and outcomes across key areas of business. Local authority data for 2015 has been refreshed and clinical commissioning data for 2015 has been included. SPOT includes a large number of measures of spend and outcomes from several different frameworks. Similar organisations can be compared using a range of benchmarks and potential areas for further investigation identified. You can download a PDF factsheet for each local authority or clinical commissioning group. There is also an interactive spreadsheet that allows you to explore the data in detail.



The tool can be accessed at: www.yhpho.org.uk/

Legend:
 Wirral
 Other metropolitan districts
 All other local authorities

References

- 1. Towards a Smokefree Generation A Tobacco Control Plan for England (2017) https://www.gov.uk/government/publications/towards-a-smoke-free-generation-tobacco-control-plan-for-england
- 2. Tobacco control plan: delivery plan 2017 to 2022 https://www.gov.uk/government/publications/tobacco-control-plan-delivery-plan-2017-to-2022
- 3. Royal College of Physicians, Royal College of Psychiatrists (2013) Smoking and mental health. London: RCP https://www.rcplondon.ac.uk/file/3583/download?token=bAgvRKDO
- 4. Lelan Solutions: http://www.lelan.co.uk/

SAMOSP uses 18+ data from the Integrated Household Survey (2014), ONS Annual Small Area Population Estimates (mid-2014), SATOD estimates (2014/15), and NS-SEC data from the 2011 Census to model the disaggregation of smoking populations from local authority level to ward level according to the estimated local distribution of smokers in different socioeconomic groups.

For further information please contact: tobacco.jsna@phe.gov.uk

- 5. Health & Social Care Information Centre Smoking, Drinking and Drug Use Among Young People in England 2014. https://digital.nhs.uk/data-and-information/publications/statistical/smoking-drinking-and-drug-use-among-young-people-in-england/2014
- 6. The National Institute for Health and Care Excellence. Smoking prevention in schools [PH23]. https://www.nice.org.uk/guidance/PH23
- 7. The National Institute for Health and Care Excellence. Smoking: preventing uptake in children and young people [PH14]. https://www.nice.org.uk/guidance/PH14
- 8. Public Health Research Consortium. A Review of Young People and Smoking in England. http://phrc.lshtm.ac.uk/papers/PHRC_A7-08_Final_Report.pdf
- 9. The World Bank. Curbing the epidemic: governments and the economics of tobacco control. 1999
- 10. Amos A, Bauld L, Clifford D et al. Tobacco control, inequalities in health and action at a local level. York, Public Health Research Consortium, 2011.
- 11. Preventing ill health: Commissioning for Quality and Innovation (CQUIN) https://www.england.nhs.uk/publication/preventing-ill-health-cquin-supplementary-guidance/
- 12. Royal College of Physicians. Hiding in plain sight: treating tobacco dependency in the NHS. London: RCP, 2018. https://www.rcplondon.ac.uk/projects/outputs/hiding-plain-sight-treating-tobacco-dependency-nhs
- NICE (2010). Quitting Smoking in Pregnancy and Following Child Birth. NICE public health guidance 26. London: National Institute for Health and Clinical Excellence

https://www.nice.org.uk/guidance/pH26