The weekly surveillance report for Wirral

Coronavirus (COVID-19)

Week ending: Friday 14 August 2020

cumulative data from:

30 January 2020 to 14 August 2020 in WIRRAL

Breakdown of testing by Pillars of the UK Government's COVID-19 testing programme:

Pillar 1 + 2

combined data from both Pillar 1 and Pillar 2 of the UK Government's COVID-19 testing programme

Pillar 1

data from swab testing in PHE labs and NHS hospitals for those with a clinical need, and health and care workers

Pillar 2

data from swab testing for the wider population, as set out in government guidance



total number of COVID-19 cases (Pillar 1+2)

2,102

12



total individuals tested per 100K population (Pillar 2 only)

10,191



% of positive tests in total (Pillar 2 only)

total number of registered COVID-19 deaths to 7th August

2.1%

435

0 to 2 cases



number of COVID-19 cases this week (Pillar 1+2)



Individuals tested per 100K population this week (Pillar 2 only)

939



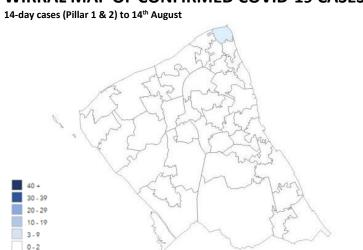
% of positive tests this week (Pillar 2 only)

number of COVID-19 deaths registered this week (ending 7th August)

0.6%

1

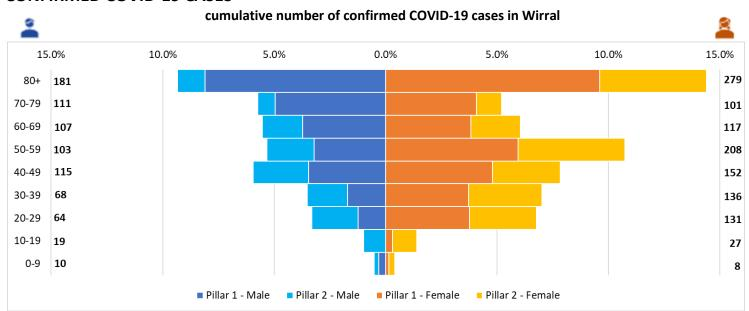
WIRRAL MAP OF CONFIRMED COVID-19 CASES



infection (incidence) rate - the cumulative number of confirmed cases of COVID-19 for the 14-day period divided by the total population of Wirral, NW and England multiplied by 100,000

Other areas

CONFIRMED COVID-19 CASES

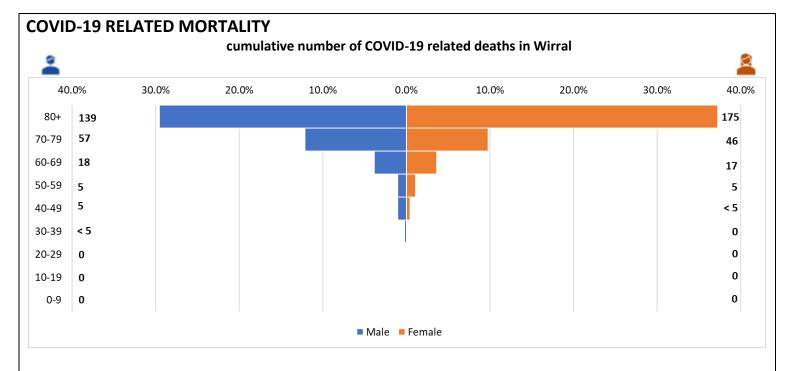


61 years male median age²

female median age² 55 years

²median age is the middle value in a range - half of the cases are younger than this age and half are older

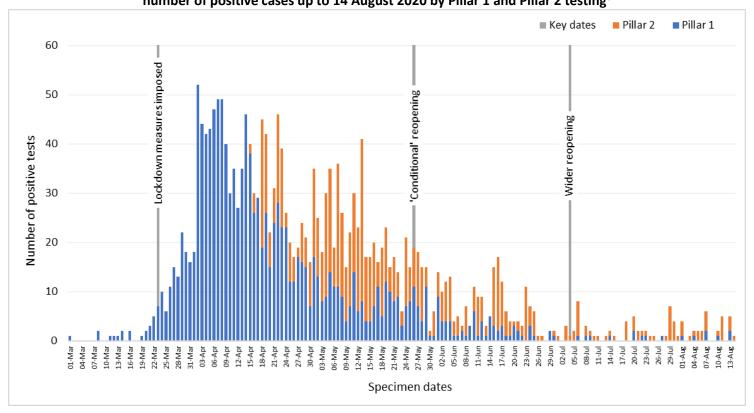
Note(s): Some case records do not currently have full age and/or gender details and are therefore not included in the above chart; therefore, figures will not sum to headline totals



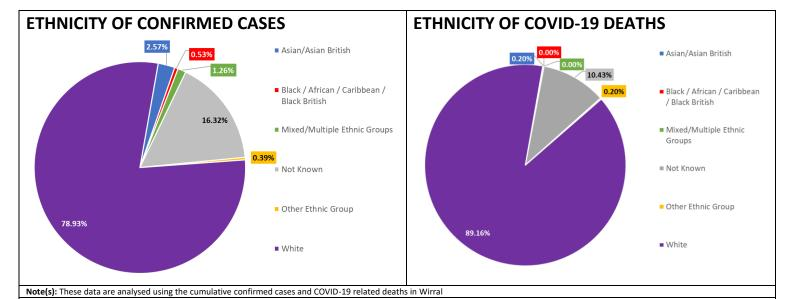
Note(s): The above is derived using a local live data source and will therefore not match the number of deaths officially reported by the Office for National Statistics or the PHE Coronavirus Tracker

EPIDEMIC CURVE





³the most recent week is a partial week and only data from more than five days ago can be considered complete the data are shown by the week the specimen was taken all data may be subject to change over time



data from: 1 June 2020 to 14 August 2020 in WIRRAL

