The weekly Coronavirus (COVID-19) surveillance report for Wirral

Week ending: Friday 7th May 2021

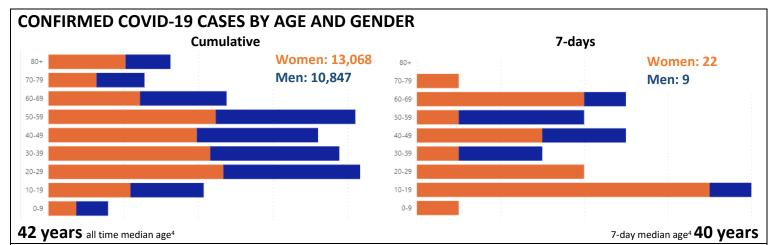
cumulative data from: 30 January 2020 to 7 th May 2021 i	n WIRRAL		
cumulative number of COVID-19 cases 24,330	cumulative tests per 100K population 258,837	cumulative number of registered COVID-19 deaths to 30 th April	
number of COVID-19 cases this week	tests per 100K population this week 10,439	number of COVID-19 deaths registered this week (to 30 th April)	
7-DAY POSITIVITY OF COVID-19 TESTS 0.2%		7-DAY CONFIRMED COVID-19 INFECTION RATES ¹	
Confirmed Cases by Wirral Ward* (7-days to 07/05/21)		Wirral	9.9/100,000 infection rate ¹
WALLASEY O Cases 1-4 Cases 5+ Cases HOYLAKE BIRKENHEAD		Merseyside	20.0 /100,000 infection rate ¹
		North West	29.4 /100,000 infection rate ¹
		England	21.5/100,000 infection rate ¹
	BEBINGTON	National Rank	268th²
HESWALL		Previous Week Rank	257th ²
*Note: Based on 0-5 cases per ward			

¹infection (incidence) rate - the cumulative number of confirmed cases of COVID-19 for the 7-day period divided by the total population of each area multiplied by 100,000
²A rank of the rate of COVID-19 per 100,000 by local authority. There are 309 local authorities in England (as at 14/04/21). A decrease in rank does not necessarily mean our rate is decreasing, rather, other areas rates could be increasing at a greater speed.

For more information, including ward figures, see <u>Daily COVID-19 reports</u>

The weekly Coronavirus (COVID-19) surveillance report for Wirral

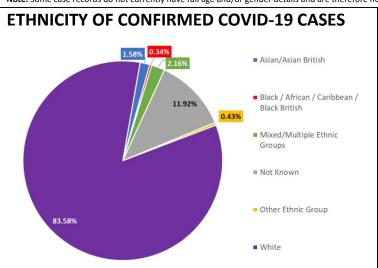
Week ending: Friday 7th May 2021

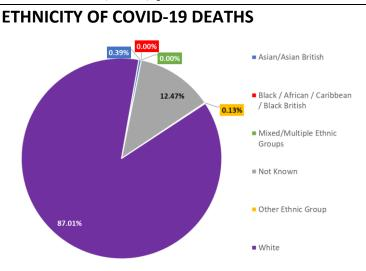


4median age is the middle value in a range - half of the cases are younger than this age and half are older (all persons)

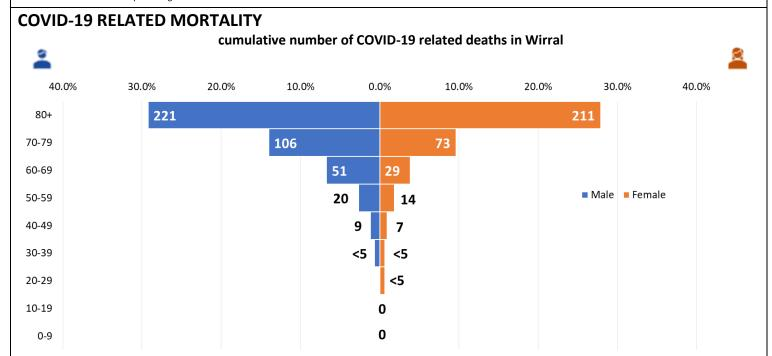
Note: Some case recorded a not surroughly have full age and (or goods details and are therefore not included in the above short; therefore figures will

Note: Some case records do not currently have full age and/or gender details and are therefore not included in the above chart; therefore, figures will not sum to headline totals





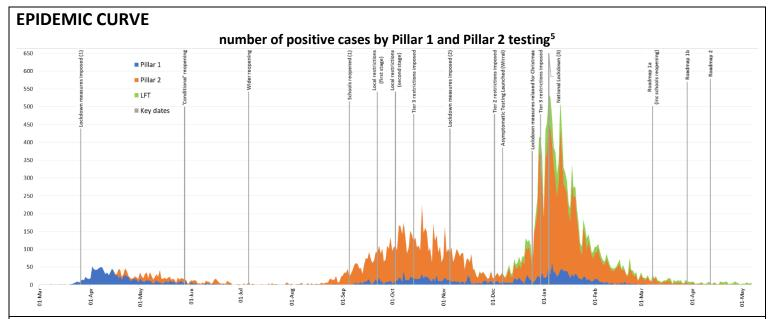
Note: These data sets are analysed using the cumulative confirmed cases and COVID-19 related deaths in Wirral



Note: The above data has followed the methodology of the PHE indicator for 'Deaths within 28 days of a positive COVID-19 test' since reporting for week ending 30th October and is therefore not comparable to reports prior to that week. The figures are still derived using a local live data source and so will therefore not exactly match the number of deaths officially reported by the Office for National Statistics or the PHE Coronavirus Tracker. Further validation of the external data sources with fully coded dates has now led to changes in the numbers reported. Some records do not currently have full age and/or gender details and are therefore not included in the above chart; therefore, figures will not sum to headline totals. Cases are subject to retrospective review and may be reallocated to other Local Authorities.

The weekly Coronavirus (COVID-19) surveillance report for Wirral

Week ending: Friday 7th May 2021



⁵The most recent week is a partial week and only data from more than five days ago can be considered complete

The data are shown by the date the specimen was taken

Pillar 1 data is for swab testing in PHE labs and NHS hospitals for those with a clinical need as well as staff

Pillar 2 data is for swab testing for the wider population, as set out in government guidance

LFT (lateral flow device) data is for rapid tests in the community (which also make up part of Pillar 2 testing)

Details around the government roadmap can be found here: https://www.gov.uk/government/publications/covid-19-response-spring-2021/covid-19-response-spring-2021-summary

Note: The peak of WUTH beds occupied by patients with COVID-19 is 279 (January 2021). This surpassed the previous peak of 131 (April 2020).

For more information on this report, please see the following links:

About the data we use for our Weekly Surveillance Report Data we use to produce the Weekly Surveillance Report

Frequently Asked Questions (FAQs)

Additional sources for data and information